

Polser Elementary School

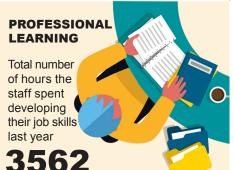
STEM Academy Campus Profile

SCHOOL HOURS ONLINE

7:45 a.m. to 3:25 p.m. **GRADES** Pre-K through 5th grade lisd.net/polser | facebook.com/polseres | x.com/PolserES

STUDENT INFORMATION 500 Students 94.3% Average daily attendance STAFF INFORMATION

63.61	Total staff members
10.6	Average number of years teaching experience
0.0	Average number of years



teaching in LISD schools



Average professional learning hours per Lewisville ISD staff member



OBSERVATION

Number of administrator visits to observe class instruction

Average number of classroom visits per administrator

Mission

Engineering opportunities that engage and inspire leaders and innovators.

Commitments

At Polser STEM Academy we are committed to:

- Engaging and inspiring our students to become global leaders and forward thinkers through STEM education and innovative learning opportunities.
- Providing our students with the tools, resources, and guidance necessary to unlock their full potential and achieve success.
- Fostering a learning environment that nurtures the whole child both academically and socially to inspire curiosity, critical thinking, and problem-solving skills.

Goals

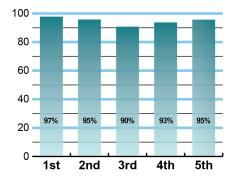
At Polser STEM Academy, our goal is to foster a learning environment where students are empowered to explore, innovate, and collaborate; equipping them with the knowledge and skills to thrive both academically and personally, preparing them for future success.



ACADEMIC PERFORMANCE

Istation by grade level

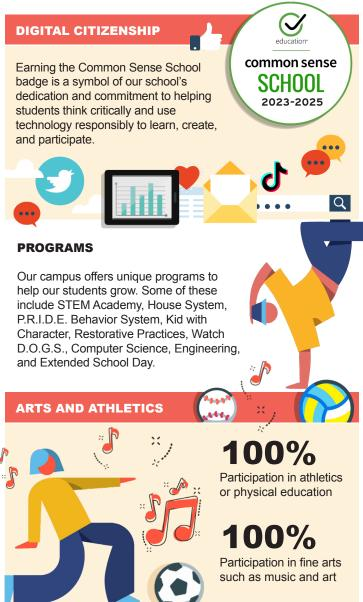
Lewisville ISD monitors students' reading progress through the Istation computer program. Teachers can quickly assess which students need help. This chart shows the percent of students reading on grade level or showing six months growth at the end of the school year.





CLUBS

Students engage in learning of their choice beyond the classroom through clubs. Some of our clubs include Student Council, Polser Singers, Robotics Club, Fishing Club, Safety Patrol, Horticulture Club, and Library Leaders.





What our parents think

In April 2024, parents were surveyed about the campus their child attends. Values represent the percentage of respondents who agreed with each statement. Based on 142 responses.

Are satisfied overall	95%
Most of the time, my child is happy at school	96%
My child's health and wellness are supported	94%
Parents feel welcomed at school and are involved	95%
School staff communicates well with families	91%
Teachers do whatever it takes to help my child meet academic standards	94%

What our students think

In April 2024, we asked 4th and 5th grade students about adults they could confide in at our school. Values represent the percentage of students who agreed with the following.

There is a staff member at my school with whom I feel comfortable talking

92%



AWARDS AND RECOGNITIONS

- · National STEM School of Excellence
- · Nationally Certified STEM Educators
- · Model PLC Campus, 2023-2024
- TEA Recognized Campus Leading the Way in STEM Instruction, 2023-2024
- · CREST Counseling Award, 2023-2024
- · 2022 TEA academic achievement in Mathematics
- · 2022 Top 25% Comparative Academic Growth
- 2022 Top 25% Comparative Closing the Gaps
- · 2022 TEA Postsecondary Readiness
- · PTA Teacher of the Month
- · PTA Golden Apple Award
- · Polser Teacher of the Month
- · Polser Teacher of the Year

POLSER ELEMENTARY SCHOOL

Home of the Polar Bears Carrollton, Texas

Lisa Phelps, Principal

